Delft University of Technology Software Engineering Research Group Technical Report Series

Code Generation by Model Transformation. A Case Study in Transformation Modularity

Z. Hemel, L.C.L Kats, E. Visser

Report TUD-SERG-2008-012





TUD-SERG-2008-012

Published, produced and distributed by:

Software Engineering Research Group Department of Software Technology Faculty of Electrical Engineering, Mathematics and Computer Science Delft University of Technology Mekelweg 4 2628 CD Delft The Netherlands

ISSN 1872-5392

Software Engineering Research Group Technical Reports: http://www.se.ewi.tudelft.nl/techreports/

For more information about the Software Engineering Research Group: http://www.se.ewi.tudelft.nl/

This paper is a pre-print of:

Z. Hemel, L.C.L Kats, and E. Visser. Code Generation by Model Transformation. A Case Study in Transformation Modularity. In J. Gray, A. Pierantonio and A. Vallecillo (editors) *International Conference on Model Transformation (ICMT'08)*, Lecture Notes in Computer Science, Springer, June 2008.

© copyright 2008, Software Engineering Research Group, Department of Software Technology, Faculty of Electrical Engineering, Mathematics and Computer Science, Delft University of Technology. All rights reserved. No part of this series may be reproduced in any form or by any means without prior written permission of the publisher.

Code Generation by Model Transformation A Case Study in Transformation Modularity

Zef Hemel, Lennart C. L. Kats, Eelco Visser

Software Engineering Research Group, Delft University of Technology, The Netherlands, Z.Hemel@tudelft.nl, L.C.L.Kats@tudelft.nl, visser@acm.org

Abstract. The realization of model-driven software development requires effective techniques for implementing code generators. In this paper, we present a case study of code generation by model transformation with Stratego, a high-level transformation language based on the paradigm of rewrite rules with programmable strategies that integrates model-to-model, model-to-code, and code-to-code transformations. The use of *concrete object syntax* guarantees syntactic correctness of code patterns, and enables the subsequent transformation of generated code. The composability of strategies supports two dimensions of transformation modularity. Vertical modularity is achieved by designing a generator as a pipeline of model-to-model transformations that gradually transforms a high-level input model to an implementation. Horizontal modularity is achieved by supporting the definition of plugins which implement all aspects of a language feature. We discuss the application of these techniques in the implementation of WebDSL, a domain-specific language for dynamic web applications with a rich data model.

1 Introduction

Model-driven software development aims at improving productivity and maintainability of software by raising the level of abstraction from source code in a general purpose language to high-level, domain-specific models such that developers can concentrate on application logic rather than the accidental complexity of low-level implementation details. The essence of the approach is to shift the knowledge about these implementation details from the minds of programmers to the templates of *code generators* that automatically translate models into implementations. Since the code generators themselves need to be developed and maintained as well, effective languages and tools for implementing generators are crucial for realizing model-driven software development. Many paradigms and technologies for transformation and generation are under development. In order to compare the various proposals, large scale case studies are needed. To this end we are developing WebDSL, a domain-specific language (DSL) for modeling dynamic web applications with a rich data model. In earlier work we described the development of WebDSL as a case study in domain-specific language engineering, i.e. a method to find the design of a new DSL [24].

In this paper, we discuss a case study in *code generation by model transformation*, an approach to the organization of DSL implementations that we use in the implementation of WebDSL. We have implemented the approach with the Stratego/XT program transformation system [23, 5]. Stratego is a high-level transformation language that integrates model-to-model, model-to-code, and code-tocode transformations. The language provides *rewrite rules* for the definition of basic transformations, and *programmable strategies* for building complex transformations that control the application of rules. The use of *concrete object syntax* [22] in the definition of transformation rules improves the readability of rules, guarantees syntactic correctness of code patterns, *and* supports the subsequent transformation of generated code, which is not the case for text-based template engines such as Velocity [19] or xPand [25].

The composability of strategies supports two dimensions of transformation modularity used to realize separation of concerns in DSL implementations. First, vertical modularization is used to reduce the semantic gap between input and output model. Rather than directly generating code from the input model, the generator is constructed as a pipeline of model-to-model transformations that gradually transform a high-level input model to a low-level implementation model. Since even the generated code has a structured model representation to which transformations can be applied, any restrictions in modularity of the target language can be alleviated by extending it with new constructs to support better modularity. For example, we have created an extension of Java with partial classes, interface extraction, and name generation in order to simplify code generation rules.

Secondly, the approach supports *horizontal modularization*, that is, the separate definition of all transformations for a single language construct. This is the basis for *meta-model extensibility* through *generator extensibility*. The basic transformation pipeline provides an implementation for a base language. Extensions to the base language are implemented as plug-ins that extend the basic pipeline. Combining horizontal and vertical extensibility makes it possible to implement new domain-specific abstractions as plug-ins to the base language.

In the next section we give a brief introduction to WebDSL and the architecture of its implementation. In the rest of the paper we discuss the core ideas of the code generation by model transformation approach, i.e., code generation by rewriting (Section 3), model-to-model transformations to reduce input models to implementation models (Section 4), the role of semantic analyses and annotations (Section 5), and modularity and extensibility of the transformations (Section 6). We compare the approach to related work in Section 7.

2 WebDSL

WebDSL is a domain-specific language for the implementation of dynamic web applications with a rich data model. The language provides sub-languages for the specification of data models and for the definition of custom *pages* for viewing

```
entity Blog {
                                      define view page blog(b : Blog) {
          :: String (name)
 title
                                        main()
 entries <> List<BlogEntry>
                                        title{ text(b.title) }
                                        define body() {
                                          section{
entity BlogEntry {
                                            header{ output(b) }
 blog
          -> Blog
                                             for(entry : BlogEntry in b.entries
             (inverse=Blog.entries)
                                                        order by entry.created desc) {
 title
          :: String (name)
                                              section {
 author
          -> User
                                                header { output(entry) }
 created :: Date
                                                par{ "by " output(entry.author)
                                                      " at " output(entry.created) }
 content :: WikiText
                                                par{ output(entry.content) } } } } }
```

Fig. 1. Example WebDSL data model and page definition.

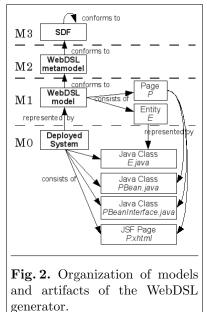
and editing objects in the data model. Fig. 1 illustrates this by means of a data model and view page for a blogging application.

The data model introduces *entity* definitions (e.g., Blog, BlogEntry), consisting of *properties* with a name and a type. Types of properties are either value types (indicated by ::) or associations to other entities defined in the data model. Value types are basic data types such as String and Date, but also domain-specific types such as WikiText that carry additional functionality. Associations are composite (the referrer owns the object, indicated by <>) or referential (the object may be shared, indicated by ->). The inverse annotation on a property declares a relation with automatic synchronization of two properties.

Page definitions consist of the name of the page, the names and types of the objects used as parameters, and a presentation of the data contained in the parameter objects. For example, the blog(b : Blog) definition in Fig. 1 creates a page showing all blog entries for blog b. WebDSL provides basic markup operators such as section, header, and list for defining the structure of a page. Data from the object parameters (and the objects they refer to) are injected in the page by data access operations such as output. Collections of data can be presented using the iterator construct for, which can filter and sort the elements of a collection. It is also possible to present content conditionally on some property of an object, for example, whether the user has the right access control permissions. User-defined *templates* allow the developer to define reusable chunks of WebDSL code. For example, the main() template used in Fig. 1 defines a general set-up for the page (navigation sidebars and menus) that is shared among many pages of the application. Finally, WebDSL supports separation of concerns by means of a module mechanism, and a separate sub-language for access control, which is beyond the scope of this paper.

The architecture of the WebDSL generator follows the four-level model organization of Bézivin [3] as illustrated in Fig. 2. At the M_3 level we find the SDF metametamodel, which is the grammar of the Syntax Definition Formalism SDF, which is defined in (and thus conforms to) itself [21]. At the M_2 level we find the WebDSL meta-model, i.e., the grammar of WebDSL defined in SDF. At the M_1 level we find WebDSL models of web applications, consisting of entity and page definitions. At the M_0 level we find the actual web applications consisting of Java classes and XHTML pages, which represent the models at the M_1 level.

In the implementation of WebDSL that we have realized [24], the M_0 systems are based upon the Java/Seam architecture, consisting of high-level application frameworks, such as the Java Persistence API (JPA), JavaServer Faces (JSF), and the Seam web framework. For each entity definition, a corresponding entity class is generated with fields, getters, and setters for the properties of the entity, annotated for object-relational mapping according to the JPA. For each page definition, a JSF XHTML page, a Seam Java bean class, and an accompanying interface are generated. In the following sections we discuss the organization of the generator as a pipeline of model-to-model transformations, and the techniques used to realize these transformations. The transformations are expressed in the Stratego transformation language [23, 5], which is based on



the paradigm of rewrite rules with programmable rewriting strategies.

3 Code Generation by Rewriting

WebDSL is a textual, domain-specific language and its M_2 meta-model is a grammar describing the valid sentences of that language. From the grammar, we automatically generate a parser, which transforms the textual representation of a model to an abstract syntax tree (AST). The AST conforms to a regular tree grammar, another M_2 meta-model that defines a set of valid trees, and which is obtained automatically from the grammar. All subsequent transformations are applied to the AST corresponding to the textual representation of the model. The WebDSL generator transforms high-level models into Java code and XML files. These target languages are also described by a grammar and a derived abstract syntax definition. All transformations are expressed in Stratego, which can apply transformations to any models with an abstract syntax definition.


The WebDSL generator can be decomposed into three main steps, which can be expressed and combined in Stratego as a *strategy*. A strategy is essentially a function that controls the order of application

webdsl-to-seam =		
import-modules		
;	generate-code	
;	output-generated-files	

of more basic transformations. The basic strategy webdsl-to-seam is defined as a sequence of three steps, which are applied to the input model. First, starting with the main module of an application, all imported modules are parsed. Next, the combined model is transformed to a model of the generated Java and XML files. Finally, these code models are written to files and packaged for deployment to a web server. In later sections we will discuss refinements of this basic strategy.

3.1 Code Generation Rules

The elementary transformations that are combined by strategies are rewrite rules of the form $L : p1 \rightarrow p2$ where s. The name L of a rule can be used to invoke it in a strategy. When applied, the lefthand side pattern p1 is matched against the subject term, binding any variables in the pattern to corresponding sub-terms of the subject term. When the match succeeds, and the condition s succeeds as well, the sub-



ject term is replaced with the instantiation of the right-hand side pattern p2. Rewrite rules are used for code generation by translating a fragment of the source language on the left-hand side to a fragment of the target language on the right-hand side. This is illustrated in Fig. 3 with a rewrite rule that rewrites a WebDSL page parameter, such as b : Blog in the page definition of Fig. 1, into a fragment of Java code that includes fields, accessors, and initialization code implementing the processing of a page parameter in a Seam page bean.

Rewrite rules in Stratego can make use of the *concrete syntax* of the transformed language [22] using the |[and]| quotation construct. For example, a Java return statement can be expressed as |[return true;]|, rather than the abstract syntax form Return(Some(Lit(True()))). A language's concrete syntax is usually more concise and more familiar than its abstract syntax. The Stratego compiler parses concrete syntax quotations at compile-time, checking their syntax and replacing them with equivalent abstract syntax fragments.

Using meta-variables in concrete syntax fragments (written in *italics*), the rule in Fig. 3 matches any parameter \boldsymbol{x} of type (or "sort") \boldsymbol{srt} . In the where clause of the rule, a number of meta-variables are set for use in the produced Java fragment. For instance, \boldsymbol{t} is set to the Java equivalent of WebDSL type \boldsymbol{srt} , and \boldsymbol{x} -PageBean is set to the current page bean.

In Stratego, the application of rewrite rules is under the control of *pro*grammable strategies, such that transformations can be explicitly staged. For example, the WebDSL generate-code transformation strategy uses a top-down traversal to visit all model elements for which code needs to be generated. This is expressed using the generic topdown traversal strategy as follows:

```
generate-code = topdown(try(argument-to-bean-property <+ ...))</pre>
```

Different rewrite rules are combined using the <+ operator, which tries to apply each rule in the given order. Using the try strategy, the generate-code strategy will *try* to apply these rules, but will not fail if no rules are applicable, so that the **topdown** traversal will proceed even if none of the rules match.

3.2 Transforming Generated Code

In Stratego, generated code has a structured representation just like the input model of the generator — as opposed to the flat textual representation produced by traditional template engines. Therefore, additional transformations can be applied to generated code. This enables the use of an enriched version of the target language in generation, reducing the semantic gap between model and code, and thus simplifying the generator by capturing common generation patterns, and ensuring separation of concerns in their implementation.

For instance, in Fig. 3, the generated Java code takes the form of a *partial class*. That is, the rule defines only part of the generated class, as indicated by the **@Partial** annotation. In a later stage of the code generation process, all partial class fragments for the same class are merged. This approach eliminates the need for maintaining an aggregated model at this stage of the generator. In particular, the generated fragment is not used locally to replace the model fragment. Rather, in this case using **emit-java-code**, all code fragments are collected centrally for later assembly. Similarly, the generated **initializeParameter** method is a **@Partial** method, so that it can be extended for other page parameters. The order in which the statements of partial methods are merged is unspecified, thus no dependencies between statements in different definitions of a partial method should exist, an invariant that should be maintained by the developer of the generator.

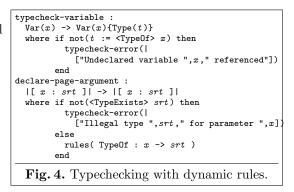
Another extension of Java that is designed to simplify code generation, is the **#** identifier concatenation operator. It is used to generate the names of accessors, field, and classes that are commonly built up from different parts. For example, for accessors, get#x is used to generate a 'get' accessor for meta-variable x. In a later stage of the generator, such concatenations are evaluated and capitalized according to the Java conventions (e.g., using *camelCase* for method names).

Generated page bean classes require a matching interface definition. This interface is automatically generated in a separate generation stage: after merging all partial classes, such an interface is extracted from each generated class annotated with a **@RequiresInterface** annotation.

4 Semantic Analysis and Annotation

Not all models that conform to the WebDSL syntax are valid. For instance, identifiers may refer to a nonexisting entity, property, or function. Such models violate the static semantic constraints of WebDSL. A webdsl-to-seam =
 import-modules
; typecheck
; generate-code
; output-generated-files

separate typechecking stage of the generator checks these constraints, and reports any violations found. The semantic information gathered at this stage is also used to provide context information for other transformations, as we will discuss in the next section. Typechecking involves a *context-sensitive* global-to-local transformation in which type information is propagated from the declaration site of an identifier to its use sites. Stratego provides support for such transformations through its mechanism of *dynamic rewrite rules* [6], which allows the definition of new rewrite rules at run-time. For example, the



typecheck-variable rule in Fig. 4 defines the checking of the use of a variable with abstract syntax Var(x). The dynamic rule TypeOf is used to rewrite the identifier x to its type t. If this fails an error is reported. Otherwise, the variable is annotated with its type. The TypeOf rule is defined when a variable declaration, which may be a page parameter or a local variable, is encountered. For example, the declare-page-argument rule checks that the type used in the declaration of a page parameter is a valid type (using the TypeExists dynamic rule). If the type does exist, the rules construct is used to define a new instance of the TypeOf rule specific to the values of x and srt encountered in the declaration. Dynamic rule scopes are used to limit the scope of rules to the traversal of a fragment of the model. For example, the TypeOf rule for a page parameter is valid only during the traversal of that page. Similarly, functions and for loops also define a local scope.

5 Model-to-Model Transformations

Extending the target language helps in simplifying the translation from models to code. However, directly translating input models to code may still require complex transformations, in particular, when adding higher-level abstractions. Instead of a complex model-to-code translation, the WebDSL generator pipeline consists of several stages of model-to-model transformations that reduce models in the full WebDSL lan-

webdsl-to-seam =	
import-modules	
; typecheck	
; normalize-syntax	
; expand-page-templates	
; derive	
; merge-emitted-decs	
; generate-code	
; merge-partial-classes	
; output-generated-files	

guage to *core* WebDSL, which is domain-specific, yet relatively close to the target platform. As a result, only normalized core language constructs have to be transformed to the target platform during code generation, which improves retargetability. All the abstractions built on top of the core language can be ignored by the back-end. Staging the transformations in a pipeline is a case of *vertical modularity*; each stage is a separately defined transformation that is only concerned with one aspect of the code generator. In this section we illustrate this with a discussion of typical transformations applied in such a pipeline: syntactic normalization, and the implementation of user-defined and generative abstrac-

tions. We also discuss the problem of preserving or reproducing the annotations produced by semantic analyses.

5.1 Syntactic Normalization

Syntactic abstractions, also known as syntactic sugar, provide new language constructs that support expression of functionality that is already provided by the base language in a more compact manner. The implementation of such abstractions can often be realized by means of simple local-to-local transformation rules (Fig. 5), but sometimes, more complex local-to-global rules (Fig. 7) are needed.

A local-to-local rewrite replaces a model fragment with another without using or pro-

NormalizeSyntax :
[text(e1,e2,e*){} elem*] ->
<pre>[text(e1) text(e2,e*){} elem*] </pre>
NormalizeSyntax :
<pre>[for(x : srt in e1</pre>
order by e2){elem*}] ->
[for(x : srt in e1]
where true
order by e2){elem*}]
normalize-syntax =
<pre>topdown(repeat(NormalizeSyntax))</pre>
Fig. 5. Local-to-local syntactic
normalization rules.

ducing other parts of the model, as illustrated by the examples in Fig. 5. The first rule normalizes applications of the text construct with multiple arguments to a list of applications of text with a single argument. More precisely, it splits off the first argument of a multi-argument application. Repeated application of the rule ensures that only singleton applications remain. For example, the application text(blog.title, ": ", blog.author) is reduced to text(blog.title) text(": ") text(blog.author). Similarly, the second rule rewrites an occurrence of the for statement without a where clause to one with the universally valid where true clause. These normalizations ensure that later stages of the code generator only need to deal with one syntactic variant, i.e., singleton applications of normalization rules is controlled by the normalize-syntax strategy, which performs a top-down traversal, which repeatedly applies rules to each element.

A local-to-global transformation rewrites a local element, but also produces elements that should be placed elsewhere in the model. An example of such a transformation is the lifting of list comprehensions. These provide declarative manipulations and queries on lists and sets, i.e., a combined map, filter and sort operation. As an example, consider the expression in Fig. 6, which retrieves the list of blog entries created after date, sorted in reverse chronological order. Such expressions can be computed by means of the for statement of WebDSL, as shown in the second part of

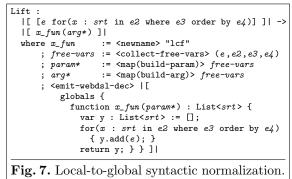
<pre>[e.title for(e : BlogEntry in b.entries where e.created > date order by e.created desc)]</pre>
<pre>globals { function lcf_33(b : Blog, date : Date) { var y : List<string> := []; for(e : BlogEntry in b.entries where e.created > date order by e.created desc) { y.add(e.title); } } }</string></pre>
Fig. 6. List comprehension and implementation.

ment of WebDSL, as shown in the second part of Fig. 6. Statements, however, may not be used as expressions.

The transformation in Fig. 7 *lifts* a list comprehension to a new global function definition and replaces the expression with a call to the generated function. The free variables of the list comprehension expression are extracted and passed as parameters to the generated function. The emit-webdsl-dec rule takes the newly defined function and stores it in a dynamic rule. Declarations emitted in

this manner are merged into the model during the merge-emitted-decs generator stage. (A pattern also applied in the form of partial classes during code generation).

In a global-to-local transformation, constructs are locally transformed using (global) context information. The typechecking rules in



the previous section are an example. Another example is the expansion (inlining) of user-defined templates by the expand-page-templates strategy. It collects top-level and local template definitions and replaces calls to these template definitions by their bodies, substituting actual parameters for formal parameters. This mechanism allows WebDSL developers to capture reoccurring patterns in page definitions for reuse.

5.2 Generative Abstractions

Generative abstractions are abstractions that explicitly invoke the generator to derive some functionality. Here we discuss an example of type-based derivation. Consider the edit page in Fig. 9, which provides an interface for editing the values of the properties of a BlogEntry. Depending on the type of the property, a different interface element is used; a simple string input box

DeriveInput :
[input(e){}] ->
<pre> [select(s : srt, "Select", e)] </pre>
where SimpleSort(srt) := <get-type> e</get-type>
; <defined-entity> SimpleSort(srt)</defined-entity>
DeriveOutput :
<pre> [output(e){}] -></pre>
<pre> [navigate(x_view(e)){text(e.name)}] </pre>
where SimpleSort(s) := <get-type> e</get-type>
; <defined-entity> SimpleSort(s)</defined-entity>
; x_view := <view-page-for-entity> s</view-page-for-entity>
Fig. 8. Type-based derivation.

for title, a select box for author, and a text area for content. The definition of the edit page in Fig. 9 simply invokes input(e.prop) to declare an edit interface for property prop. The specific implementation for each input type is derived from the type of the expression. For example, the DeriveInput rule in Fig. 8 derives for an input of a property with a 'defined entity' type a select box for that type. Similarly, the DeriveOutput rule derives a rendering mechanism for an expression based on its type. For example, the use of output(e.author) in a page definition results in a link (navigate) to the view page for the object that is referred to by e.author. The e.author.name property of that object is used as anchor for the link.

The next step in generative abstraction is the generation of complete page definitions. The structure of an edit page can often be fairly straightforward, say a table with a row for each property with an appropriate input interface. Such a

Edit blog entry Test item		<pre>define page editBlogEntry(e : BlogEntry) { section {</pre>	
Title: Author:	Test item	<pre>header{"Edit blog entry "output(e.title)} form { table { row { "Title:" input(e.title) }</pre>	
Content:	Zef Hernel Lennart Kats <u>sed</u> do <u>eiusmod tempor</u> bore et <u>dolore</u> magna <u>struger do eiusmod tempor</u> bore et <u>dolore</u> magna <u>nisi ut aliquip</u> ex ea <u>commodo</u> <u>consequat</u> . Duis aute irure dolor in <u>reprehenderit</u>	<pre>row { "Author:" input(e.author) } row { "Content:" input(e.content) } action("Save", save()) action save() { e.save(); return blogEntry(e);} }</pre>	
Save	in voluptate velit esse cillum dolore eu 💌	<pre>define page editBlogEntry(e : BlogEntry) { derive editPage for e from BlogEntry }</pre>	

Fig. 9. Screenshot of an edit page with low-level and high-level page definition.

structure can be derived automatically from the declaration of the entity. The implementation of editBlogEntry in the lower right of Fig. 9 uses the derive construct to automatically generate the implementation of the body of the edit page from the BlogEntry entity. The derive-page rule in Fig. 10 implements this deriva-



tion. The rows of the table are generated by a map of the derive-edit-row transformation over the properties of the entity srt, which are obtained by applying the dynamic rule entity-properties.

5.3 Restoring Annotations

As a model undergoes transformation, type annotations may be lost. Rewrite rules may introduce new variables or entire fragments of code that do not include type annotations. For example, the derive-edit-row rule in Fig. 10 does not attach a type annotation to the expression of the input el-

<pre>webdsl-to-seam = import-modules ; typeche ; normalize-syntax ; typeche</pre>		
; expand-page-templates ; derive	; typecheck ; typecheck	
; merge-emitted-decs		
; generate-code		
; merge-partial-classes		
; output-generated-files		

ement it generates. Defining the rules to create correct type annotations would be quite tedious and would require duplication of the knowledge encapsulated in the typechecking rules. Following the principle of separation of concerns, the typechecking rules are used to introduce type annotations in freshly generated code. A question then is what the granularity of applying typechecking rules should be. Since the type checker is currently defined as a complete traversal over the model, reapplying the type checker after each application of a transformation rule would be prohibitive. Instead, we take a rather course grained approach, re-applying the type checker after each transformation stage, as illustrated in the strategy above. This strategy requires these stages to be designed such that no transformation opportunities are missed by missing type annotations. Combination of analysis and transformation in an efficient way is a topic for research; it would be desirable to automatically infer an optimal incremental analysis strategy.

6 Transformation Modularity and Extensibility

Since its conception, the WebDSL generator has grown more and more complex. Initially, the generator was constructed in a centralized fashion, with a single "God rule" associated with each generated artifact. Much like a "God class", an anti-pattern in objectoriented programming, such a God rule dispatches a large number of smaller transformation rules to generate a monolithic target artifact (e.g., a Java class). As new language extensions were added, these rules grew to a size that they would no longer fit on a single screen. As such, this pattern was quickly identified as a code smell

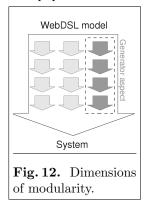
```
Derive :
  |[ input(e){} ]| -> |[ inputDate(e){} ]|
  where SimpleSort("Date") := <type-of> e
Derive :
  |[ output(e){} ]| -> |[ outputDate(e){} ]
  where SimpleSort("Date") := <type-of> e
GenerateXML :
  . generate xhtml controls for
  inputDate and outputDate ...
GenerateJavaExpr :
  [[ Date(d) ]| ->
  |[ org.webdsl.tools.Utils.parseDate(e1) ]|
  where e1 := <expression-to-java> d
GenerateJavaExpr
  |[ now() ]| -> |[ new java.util.Date() ]|
Fig. 11. Modular definition of the primitive
type Date.
```

that hindered the extensibility and maintainability of the generator.

The employment of God rules was the unfortunate result of the structure of the target metamodel: Java provides only limited means of modularization of classes. Other platforms, such as C#, offer partial classes (but not partial methods), that can help further subdivide classes into smaller units. The lack of such a construct makes it difficult to decompose rewrite rules that generate large classes. This platform limitation can be resolved by extension of the target language, in the form of partial classes and methods. In a separate generator stage (expand-partial-classes), all partial classes and methods are merged for processing with a regular Java compiler.

To support both modularity and extensibility of transformation definitions, Stratego provides the notion of *strategy and rule definition extension*. Strategies and rules can be extended by declaring a new instance with the same name. All such definitions are merged together, and evaluated in an unspecified order when invoked, until one of the definitions succeeds or all fail. The different stages of the generator make use of this facility, by defining rules that are extended in separate transformation modules. For example, Fig. 11 shows an implementation of an extension of WebDSL with a Date value type that makes use of this facility. It extends the definition of the Derive rule used in the derivation stage, and a number of rules in the code generation stage. (Not shown here are the mappings to the Java Date type and the corresponding JPA annotations.) Another, more elaborate extension that has been implemented is the addition of access control constraints to the model, which is outside the context of this paper.

As seen in the preceding section, transformations for an aspect of the generator can be divided into different stages. This *vertical modularity* helps in separation of concerns and retargetability. Further modularity can be achieved in a second dimension, by subdividing rules that operate on a single level. This is a form of *horizontal modularity* and is supported by rule definition extension and generation of partial artifacts. Horizontal modularity is essential for the extensibility of the generator. Fig. 12 illustrates the two dimensions of the transformation architecture. Highlighted is a horizontal extension of the generator (such as the **Date** extension), which consists of a number of vertical transformation stages.



The definition extension feature of Stratego elegantly combines rewrite rules that operate on different elements of a source model. However, it will only evaluate a single rule if multiple rules are applicable to the same element (e.g., a page parameter that has different rules to generate Java and JSF code for the same page parameter). While Stratego does not offer a direct facility for this, we build upon the notion of strategy extension to accomplish this, as shown below.

By use of a fail statement at the end of each definition of GenerateCode, all alternatives will "fail", ensuring each will be tried.

1 ,	
GenerateCode =	
page-to-java; fail	
GenerateCode =	
parameter-to-bean-property; fail	

The result of the applications can then be collected as a side effect using dynamic rules (e.g., using emit-java-code in Fig. 3). This pattern efficiently achieves the desired composition of definitions. Direct language support and accompanying compile-time checks for this within Stratego could prove useful, and could prevent subtle bugs that may occur if an extension programmer now forgets to include fail at the end of a definition, or mistypes its name.

7 Discussion

Since the advent of model-driven engineering, several modeling methodologies and model transformation approaches have been introduced. A classification of a number of such systems is given in [7]. Various MDE toolkits provide model transformation and code generation facilities, many of which are based on OMG's MDA (openArchitectureWare [8], AMMA [12], AndroMDA [2]). These generally consist of a metamodeling language (MOF [16], Ecore, KM3 [9]), model transformation language (ATL [11], xTend [8]), code generation language (TCS [10], xPand [25], Velocity [19]), and a language to define the sequence of transformations (oAW's workflow language, Groovy scripting language). Model management can be based on any algebraic datastructure such as trees, graphs, hypergraphs, or categories [4]. Most current MDE toolkits are based on graphs, while Stratego/XT uses trees. By combining trees with dynamic rules, graphs *can* be represented in Stratego, which makes it possible to model context-sensitive information that cannot easily be expressed using just trees.

Consistency management is an important issue in MDE [14]. It is possible to keep models consistent as part of transformations, but in practice this also tends to make transformations much more complex. In our approach we chose to separate the concern of typechecking from the model transformation at hand. The drawback of this approach is that models need to be reanalyzed after applying transformations. Incremental analysis and transformation techniques are an important research topic. By analyzing models before any transformations are performed, we detect inconsistencies early and can report them to the developer. However, problems that occur while the system is running turn out to be difficult to trace back to errors in the model. In the future, we intend to investigate the feasibility of origin tracking [20] to achieve code-to-model traceability.

Transformation languages such as ATL and xTend allow transformations to be separated in modules, similarly to Stratego. However, extensibility of transformations is more difficult to realize, especially if transformation extensions have to operate on the same modeling elements, which is forbidden in ATL, for instance. In existing MDE toolkits, vertical modularity in transformations is often realized using a separate workflow language, such as the oAW workflow language and Groovy in AndroMDA. Stratego not only integrates model-to-model and modelto-code transformations, but also the overall generator workflow. Thus, a single transformation composition language is used for micro and macro compositions.

Some approaches [26] generate partial artifacts through the use of partial classes, which are then combined by the regular compiler for the target language. However, these approaches only work if the target language supports these features. In our approach, code is treated as a model, while most MDE approaches generate code through the use of textual template engines, which produce plain text, not amenable to further transformation. By treating generated code as a model, it is possible to extend the target language and add convenient language features such as partial classes and methods, and interface extraction.

Many (visual) languages for modeling web applications have been developed, including WebML [13], MIDAS [17], OOWS [15], Netsilon [18], and UWE [1]. UWE generates JSP code via a model representation conforming to a JSP metamodel. Netsilon uses an intermediate language for code generation in order to increase retargetability of the generator. The other approaches use textual, usually template-based code generation.

8 Conclusions

In this paper we presented a case study of the *code generation by model transformation* approach applied in the development of WebDSL. WebDSL is a substantial DSL code generator, consisting of a total of 1300 rules and strategies (see Fig. 13). It has been employed for a number of web applications, most significantly the webdsl.org project website (which is currently used in production). The site features a generic project management interface, including a wiki-based documentation system, an issue tracker, blogs, and discussion forums. Fig. 13 gives an indication of the scale of the project: it is defined using 146 page and entity definitions, written in a total of 2366 lines of text. The code generated from these definitions spans nearly 80.000 lines of code. Even if this is not the volume of code one would produce manually for such an application, it seems justified to conclude that an order of magnitude reduction in code can be achieved. As such, we believe that employment of the WebDSL generator enables a significant gain in productivity, resulting from the high level of abstraction it provides.

We have shown how a pipeline of modelto-model transformations helps achieve highlevel abstractions in models. By applying two-dimensional modularity—vertically in stages and horizontally in a core language and extensions—we ensure maintainability and extensibility of the generator. We have also demonstrated the benefits of generating models, rather than text, and how this technique aids horizontal modularity. The modular design of WebDSL provides a solid foundation for further research into higher-level domain-specific abstractions for web-based

	1
134	Modeling elements
103	core model elements
1298	Rules and Strategies
459	in code generation stage
318	in model-to-model stage
277	in typechecking
126	rules for access control
	webdsl.org application
2366	lines in webdsl.org model
38395	lines of generated Java code
39216	lines of generated JSF code

Fig. 13. WebDSL statistics

software systems. The approach should also be usable in the implementation of other DSLs. The approach can be further improved by research into incrementality of analysis and transformations, and the application of origin tracking.

Acknowledgments This research was supported by NWO/JACQUARD project 638.001.610, MoDSE: Model-Driven Software Evolution.

References

- A. K. A. Kraus and N. Koch. Model-driven generation of web applications in UWE. In Model-Driven Web Engineering (MDWE'07), Como, Italy, July 2007.
- 2. AndroMDA.org. AndroMDA documentation. http://galaxy.andromda.org, 2007.
- J. Bézivin. On the unification power of models. Software and System Modeling, 4(2):171–188, 2005.
- J. Bézivin. Model driven engineering: An emerging technical space. In R. Lämmel, J. Saraiva, and J. Visser, editors, *Generative and Transformational Techniques in* Software Engineering (GTTSE'05), volume 4143 of LNCS, pages 36–64. Springer, 2006.
- M. Bravenboer, K. T. Kalleberg, R. Vermaas, and E. Visser. Stratego/XT 0.16. Components for transformation systems. In *Partial Evaluation and Program Manipulation (PEPM'06)*, Charleston, South Carolina, January 2006. ACM.
- M. Bravenboer, A. van Dam, K. Olmos, and E. Visser. Program transformation with scoped dynamic rewrite rules. *Fund. Informaticae*, 69(1–2):123–178, 2006.

- K. Czarnecki and S. Helsen. Feature-based survey of model transformation approaches. *IBM Systems Journal*, 45(3):621–645, June 2006.
- S. Efftinge and P. Friese. openArchitectureWare. http://www.eclipse.org/gmt/oaw, 2007.
- F. Jouault and J. Bézivin. KM3: a DSL for metamodel specification. In Formal Methods for Open Object-Based Distributed Systems, volume 4037 of LNCS, pages 171–185, Bologna, Italy, 2006. Springer.
- F. Jouault, J. Bézivin, and I. Kurtev. TCS: a DSL for the specification of textual concrete syntaxes in model engineering. In *Generative programming and component* engineering (GPCE'06), pages 249–254. ACM, 2006.
- F. Jouault and I. Kurtev. Transforming models with ATL. In Satellite Events at the MoDELS 2005 Conference, volume 3844 of LNCS, pages 128–138. Springer, 2006.
- I. Kurtev, J. Bézivin, F. Jouault, and P. Valduriez. Model-based DSL frameworks. In *Companion to OOPSLA'06*, pages 602–616. ACM, 2006.
- P. F. M. Brambilla, S. Comai and M. Matera. Designing web applications with WebML and WebRatio. In G. Rossi et al., editors, Web Engineering: Modelling and Implementing Web Applications, Human-Computer Interaction Series. Springer, October 2007.
- T. Mens and P. van Gorp. A taxonomy of model transformation. In Graph and Model Transformation (GraMoT 2005), volume 152, pages 125–142, March 2006.
- V. P. O. Pastor, J. Fons. OOWS: A method to develop web applications from weboriented conceptual models. In Web Oriented Software Technology (IWWOST'03), pages 65–70, 2003.
- Object Management Group (OMG). Meta object facility (MOF) core specification. OMG available specification. Version 2.0. http://www.omg.org, January 2006.
- B. V. P. Cáceres, E. Marcos. A MDA-Based approach for web information system development. In *Proceedings of Workshop in Software Model Engineering*, 2003.
- F. F. Pierre-Alain Muller, Philippe Studer and J. Bézivin. Platform independent web application modeling and development with Netsilon. Software and Systems Modeling, 4(4):424–442, November 2005.
- The Apache Foundation. Velocity User Guide. http://velocity.apache.org/engine/ devel/user-guide.html, 2007.
- A. van Deursen, P. Klint, and F. Tip. Origin tracking. Journal of Symbolic Computation, 15(5/6):523-545, 1993.
- E. Visser. Syntax Definition for Language Prototyping. PhD thesis, University of Amsterdam, September 1997.
- E. Visser. Meta-programming with concrete object syntax. In D. Batory, C. Consel, and W. Taha, editors, *Generative Programming and Component Engineering* (GPCE'02), volume 2487 of LNCS, pages 299–315. Springer, October 2002.
- E. Visser. Program transformation with Stratego/XT: Rules, strategies, tools, and systems in StrategoXT-0.9. In C. Lengauer et al., editors, *Domain-Specific Program Generation*, volume 3016 of *LNCS*, pages 216–238. Spinger, June 2004.
- E. Visser. WebDSL: A case study in domain-specific language engineering. In Generative and Transformational Techniques in Software Engineering (GTTSE'07), LNCS. Springer, 2008.
- M. Voelter and I. Groher. Handling variability in model transformations and generators. In *Domain-Specific Modeling (DSM'07)*, 2007.
- J. B. Warmer and A. G. Kleppe. Building a flexible software factory using partial domain specific models. In *Domain-Specific Modeling (DSM'06), Portland, Oregon,* USA, pages 15–22, October 2006.



TUD-SERG-2008-012 ISSN 1872-5392